

Wind Generation Forecasting at REE.

Situation in Spain

Introduction



• Renewable energies, wind and solar energy,...Is this new in Spain?





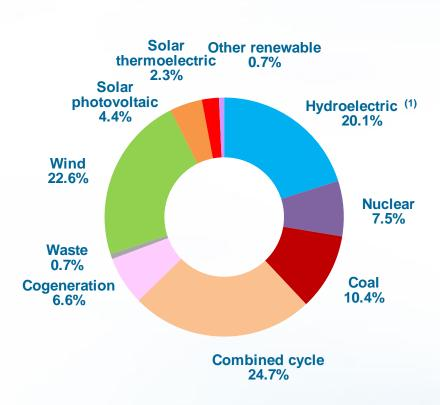




Installed capacity and demand coverage in Spain December 2015

Introduction





Solar Other renewable thermoelectric 1.8% 2.0% Solar Hydroelectric (1) photovoltaic 11.0% 3.1% Wind 19.0% **Nuclear** 21.8% Waste 0.8% Cogeneration 10.1% **Combined cycle** Coal 10.1% 20.3%

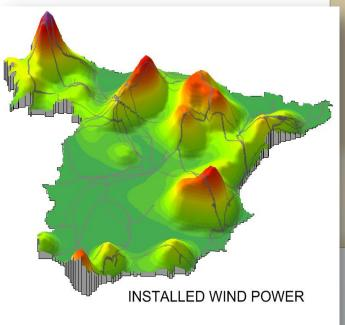
Installed capacity

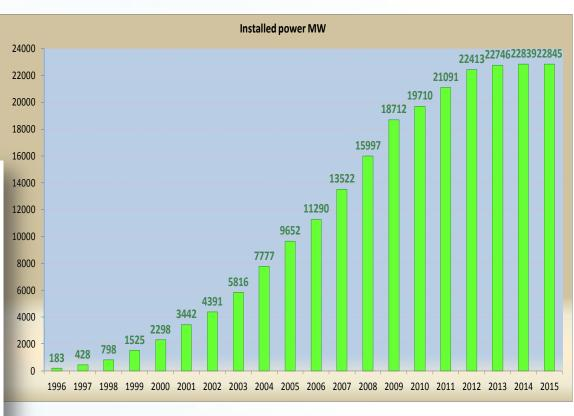
Demand coverage



Installed wind power capacity evolution in Spain Introduction







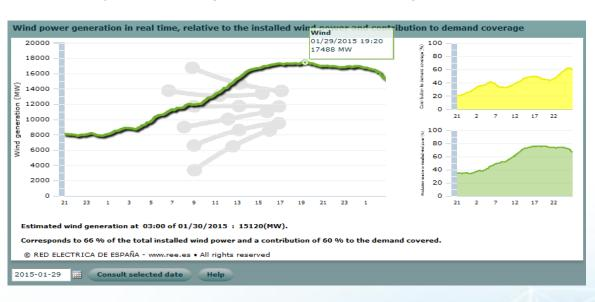
Historical record of wind generation

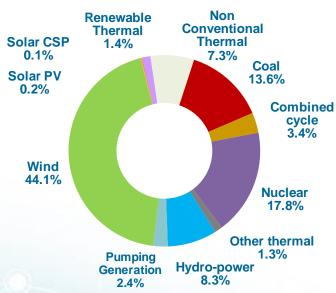
Introduction



Wind Power Generation	Thursday 29/01/15
Power (MW)	17,553
	(7:27 pm)

Demand coverage at the moment of maximum wind production (29/01/15 at 19:27 h)







Control Center of Renewable Energies (CECRE)



- Target: achieve a greater level of integration for renewable energy sources
- Real-time production supervision and control






System overview

Sipreolico



- SIPREOLICO forecasts are calculated for individual wind farms, up to 240 hours horizon
- Aggregated national hourly forecast by adding individual wind farms forecast.
- Prediction method: based on neural networks. (More than 800 NN)
- Probabilistic wind power forecast: confidence intervals




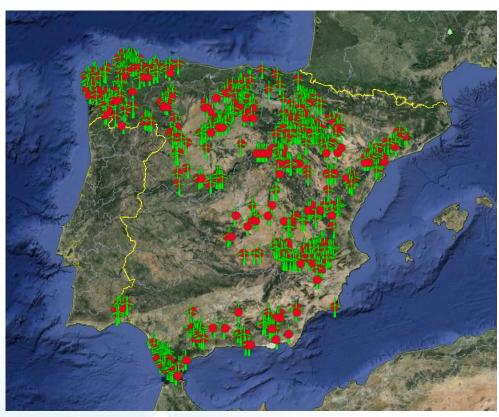


Essential input: meteorology



- Numerical Weather Prediction model
- Grid results: wind speed and direction forecast







Input Data: Real production measurements



 CECRE receives the telemeasures of all the wind/solar plants with an installed power > 1 MW:

- √ 96% of wind installed power
- √ 100% of CSP installed power
- ✓ 70% of PV installed power

• These telemeasures are supplied as an input to our forecasting algorithms



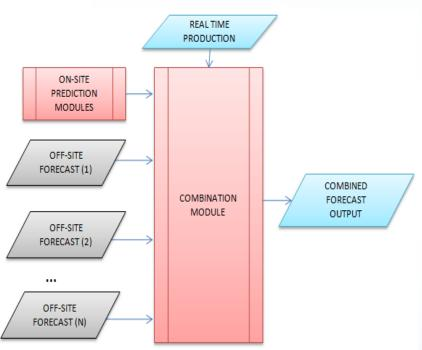


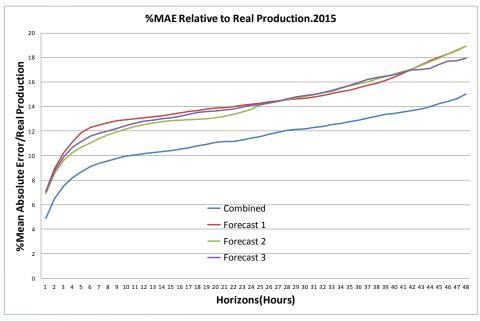




Combination strategy







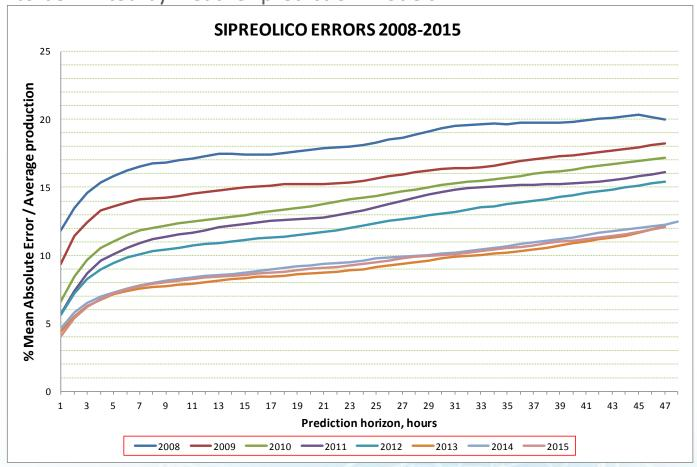


Evolution of wind power forecast errors

Error calculations



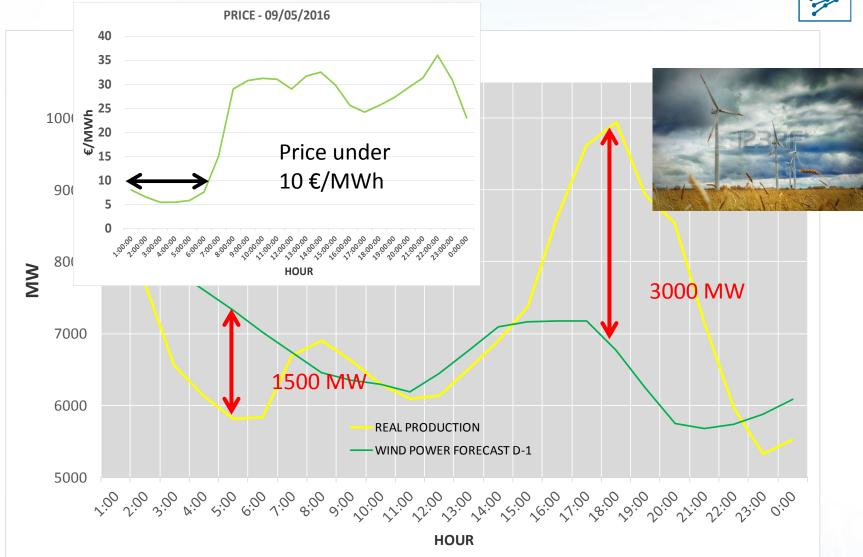
• SIPREOLICO has improved significantly in the last 8 years. Further improvements seem to be limited by weather prediction models





Singular days: 09 may 2016





Working on ...

Sipreolico



- REE Wind Generation Forecasting System has been improved year by year since it was developed.
- Main challenge: improving our forecast for days with a very high error
- Wish list:
 - Use of NWP with higher spatial resolution grid
 - Increase the update frequency of the NWP (every 3 hours)
 - Nowcasting : wind forecast including storm cells





www.ree.es

Thank you